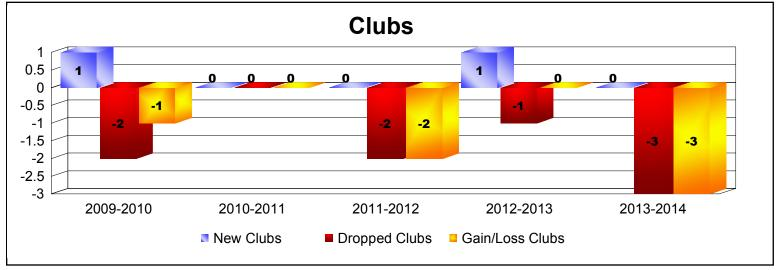
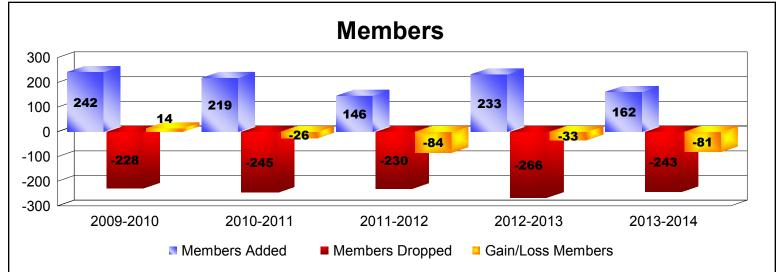
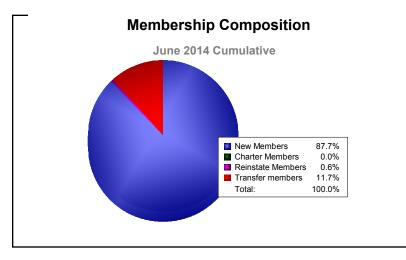
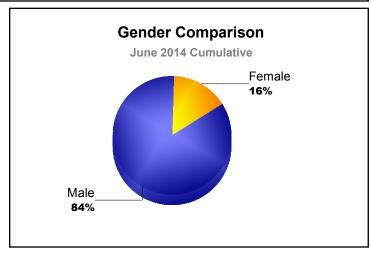
District 103CS As of June 2014 Cumulative

Year	New Clubs	Dropped Clubs	Gain/ Loss Clubs	New Members	Charter Members	Reinstate Members	Transfer Members	Total Member Added	Total Members Dropped	Gain/ Loss Members
2009-2010	1	-2	-1	194	27	9	12	242	-228	14
2010-2011	0	0	0	192	0	6	21	219	-245	-26
2011-2012	0	-2	-2	127	0	2	17	146	-230	-84
2012-2013	1	-1	0	180	20	5	28	233	-266	-33
2013-2014	0	-3	-3	142	0	1	19	162	-243	-81
Average	0	-2	-1	167	9	5	19	200	-242	-42









MBR0065 Page 1 of 1 9/2/2014 12:29:26PM